

NEW GENERATION PLANETARY GEARBOX GV/GVR Series for AGV Application



Gearbox Series - GV / GVR

Features:

- Special Design for AGV Application
- Minimized Gearbox Length for High Reduction Ratio Optimizing Space Arrangement inside AGV
- Ring-Gear Housing Rotation
- High Torque / High Driving Transmission
- High Efficiency / Optimized Inertia Moment
- High Torsional Rigidity
- High-Strength Bearing and Wheel Hub Supporting High Vertical Load Capacity
- Long Service Life





Ordering Code - GV / GVR Gearbox

GV130	—	022.5 ⁽¹⁾	_	A ⁽²⁾			/	MOTOR
GVRI65		031.5 ⁽¹⁾	_	B ⁽²⁾	_	D ⁽³⁾	/	MOTOR
								Motor Type
						A	pplica	tion Direction
								Rims Type
								Ratio
								Gearbox Size

Gearbox Size GV 098 / 130 / 165 GVR 098 / 130 / 165

Ratio⁽¹⁾

GV (2 Stg.) 22.5 / 31.5 GVR (2 Stg.) 22.5 / 31.5

Rims Type⁽²⁾: A / B / E

Application Direction⁽³⁾: B = 9 o'clock (For GVR series only) D = 3 o'clock

Motor Type Manufacturer and Model

(1) Ratio (i= N_{in}/N_{out}). Please refer to the specifications for the ratios provided in each series.

(2) Please refer to page 03.

(3) Please refer to page 07.

Ordering Example : GVI30-022.5-A / SIEMENS IFT6061 - IAF71



©2025 by APEX DYNAMICS, INC. APEX DYNAMICS, INC. reserves modification and copyrights of all technical specifications, illustrations and drawings in this catalog in allowance for continuous products development and advancement. For the newest data and information, please visit http://www.apexdyna.com/

Technical Data - Rims

Rims			APEX
Туре	А	В	E
Color	Green	Red	Cream
Hardness	64 Sh-D	98 Sh-A	64 Sh-D
Material	TPU	TPU	Hytrel
Temperature Range°C	-30 to +120	-30 to +100	-50 to +150
Properties	Low Noise Wear-Resistant High Loading Capacity Floor Protection	Low Noise Wear-Resistant High Loading Capacity Floor Protection	Low Noise Best Wear-Resistant High Loading Capacity Floor Protection

Size	GV098	GV130	GV165
Diameter [mm]	140	180	220
Weight [Kg]	0.52	1.13	2.1
Inertia J [kg.cm ²]	16.7	60.9	173.4

Ordering Example : EP-GV098-A

Performance - GV / GVR Gearbox

Model No.		Stage Ratio ⁽¹⁾		Туре	GV098 GVR098	GV130 GVR130	GV165 GVR165
Nominal Output Torque T _{2N}	Nm	2	22.5	ALL	76	237	418
	INIII	Z	31.5	ALL	54	180	396
Emergency Stop Torque T _{2NOT}	Nm	2	22.5~31.5	ALL		3 times T _{2N}	
$Max. Acceleration Torque T_{_{2B}}$	Nm	2	22.5~31.5	ALL		1.8 times T _{2N}	
(2)	Nim	2	22.5~31.5	GV	0.3	0.4	0.8
No Load Running Torque ⁽²⁾	Nm	2	22.5~31.5	GVR	1.58	2.5	3
C 1 1 1 (3)		2	22.5.21.5	GV	≦ 8	≦ 8	≦ 8
Backlash ⁽³⁾ arcmin	arcmin	2	22.5~31.5	GVR	≦ 2	≦ 2	≦ 2
Torsional Rigidity	Nm/arcmin	2	22.5~31.5	ALL	8	12	16
Nominal Input Speed n _{IN}	rpm	2	22.5~31.5	ALL	3,600	3,600	2,500
Max. Input Speed n _{1B}	rpm	2	22.5~31.5	ALL	6,000	4,800	3,600
Max. Vertical Load F _{2rB} ⁽⁴⁾	kg	2	22.5~31.5	ALL	580	1,000	1,450
Service Life ⁽⁵⁾	hr	2	22.5~31.5	ALL		20,000	
Operating Temp	°C	2	22.5~31.5	ALL		0° C~ 90° C	
Degree of Gearbox Protection		2	22.5~31.5	ALL		IP65	
Lubrication		2	22.5~31.5	ALL	Lubricant		
Mounting Position		2	22.5~31.5	ALL	All directions		
Running Noise ⁽²⁾	dB(A)	2	22.5.21.5	GV	≦ 64	≦ 66	≦ 68
Running Noise	UB(A)	2	22.5~31.5	GVR	≦ 74	≦ 75	≦ 77
Efficiency Ŋ	%	2	22.5~31.5	GV		≧ 94%	
	/0	2	22.5~51.5	GVR		≧ 90%	

(1) Ratio (i = Nin / Nout).

Max.Tilting Moment M_{2K} =

GV / GVR

Z2 [mm]

(2) The values are measured by gearbox with ratio 31.5 (2-stage),

No loading at 3,000 RPMor at the respective Nominal Input Speed by bigger model size.

By lower ratio and/or higher RPM, the values could be higher.

(3) Backlash is measured at 2% of Nominal Output Torque T2N.

098

37.5

Note : Applied to the output flange center at 100 rpm.

(4) Applied to the output flange center at 100 rpm. The calculation formula please refer to Fig 1.

(5) For continuous operation, the service life time is less than 10,000 hrs.

\mathbf{F}_{2a}	* Y	+	\mathbf{F}_{2r}	*	(X+Z2)
			100)0)

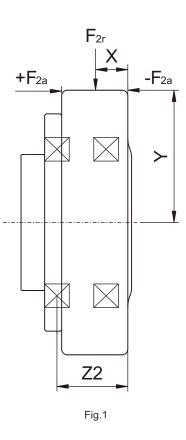
165

63

130

49.5

M_{2K} : [Nm] F_{2a}, F_{2r} : [N] X, Y, Z2 : [mm]



Inertia - GV / GVR Gearbox

Mode	el No.	GV	/098	GV	130	G۷	165
Ø ^(A)	Ratio	22.5	31.5	22.5	31.5	22.5	31.5
8		0.12	0.12	0.5	0.5	-	-
11		0.12	0.12	0.5	0.49	-	-
14	kg.cm ²	0.11	0.11	0.49	0.48	2.32	2.30
19	kg.cm	-	-	0.45	0.45	2.28	2.26
24		-	-	-	-	2.18	2.16
28		-	-	-	-	2.06	2.05

(A) Ø = Input shaft diameter.

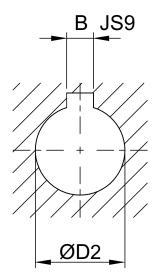
Mod	el No.	GVR098	GVRI30	GVR165
Ø ^(A)	Stage	2-stage	2-stage	2-stage
8		0.18	0.36	-
11	7	0.20	0.39	-
14	kg.cm ²	0.24	0.43	1.87
19	kg.cm	-	1.24	2.67
24		_	-	2.97
28		-	-	3.47

(A) Ø = Input shaft diameter.

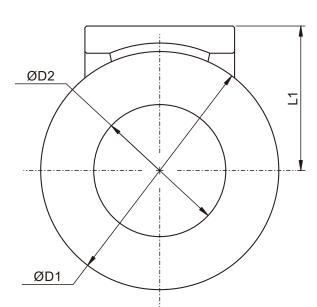
Dimension - GV Keyway

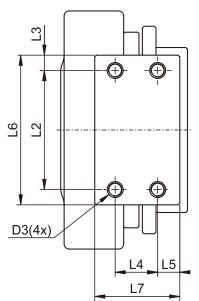
В	ØD2		
2	>=6	<=8	
3	>8	<=10	
4	>10	<=12	
5	>12	<=17	
6	>17	<=22	
8	>22	<=30	

(1) Finish bore with keyway which > 06, acc. to DIN 6885/1 JS9.



Dimension - GV Gearbox

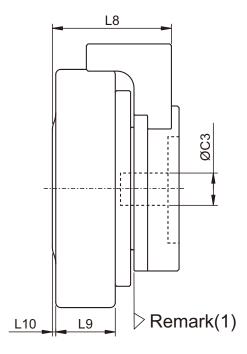


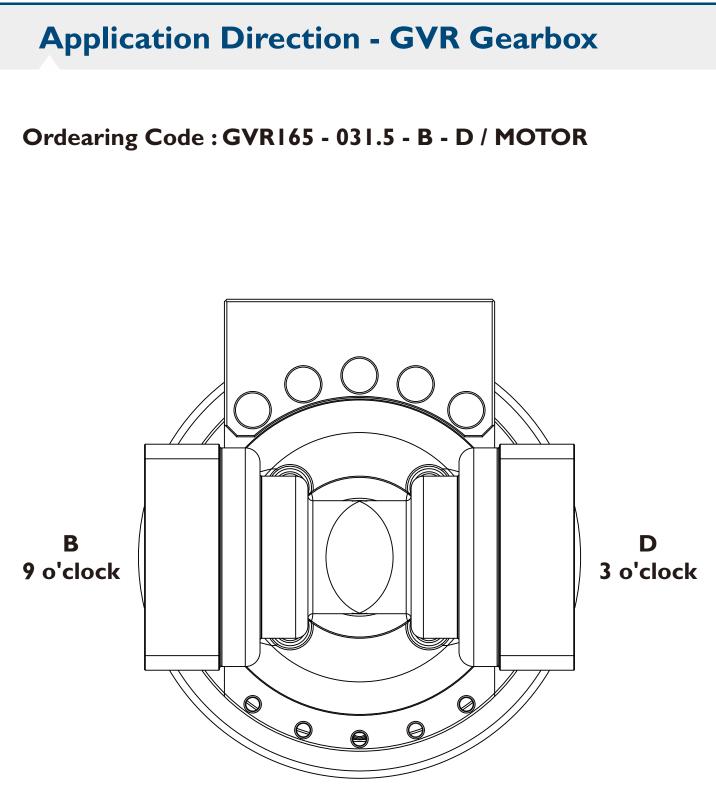


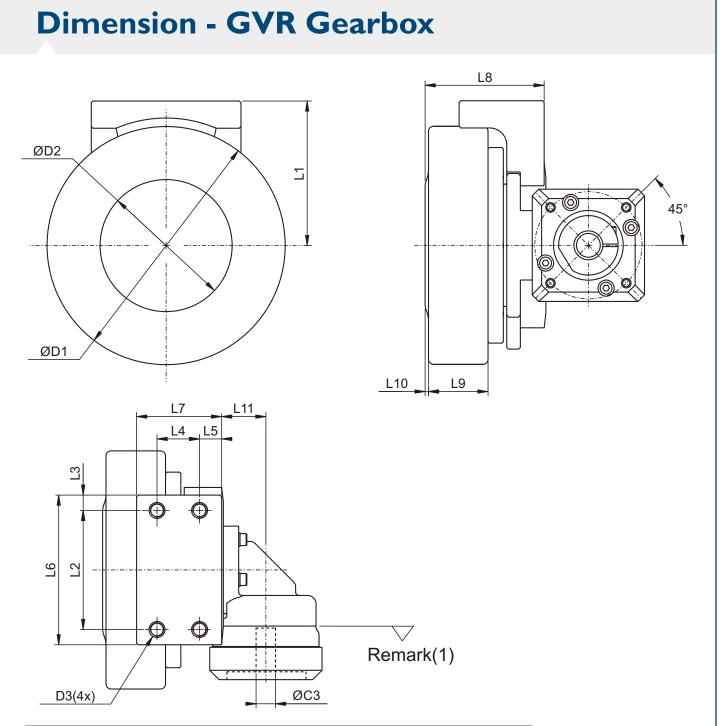
	L7	-	
Dimension	GV098	GV130	GV165
DI hII	140	180	220
D2	75	95	110
D3	M8x1.25Px15L	MI0x1.5Px18L	MI2x1.75Px22L
LI	85	105	130
L2	70	90	120
L3	9	10	11
L4	25	34	50
L5	13	13	15
L6	88	110	142
L7	50	60	80
L8	70	94.5	120
L9	35	48	60
LIO	2	4.5	5

(1) Dimensions are related to motor interface. Please contact APEX for details.

(2) Finish bore with keyway which >Ø6 keyway, according to DIN 6885/1, dimensional tolerance is JS9. Please refer to page 05 for keyway dimensions corresponding to each bore diameter.



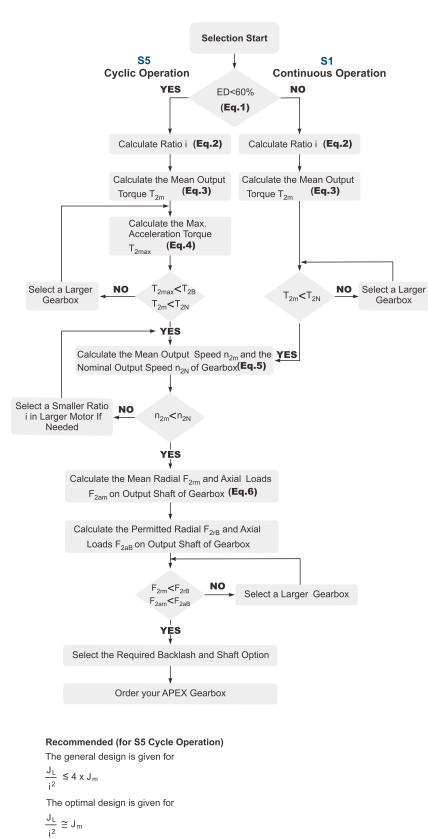




Dimension	GVR098	GVRI30	GVR165
DI hII	140	180	220
D2	75	95	110
D3	M8x1.25Px15L	MI0x1.5Px18L	MI2x1.75Px22L
LI	85	105	130
L2	70	90	120
L3	9	10	П
L4	25	34	50
L5	13	13	15
L6	88	110	142
L7	50	60	80
L8	70	94.5	120
L9	35	48	60
LIO	2	4.5	5
LII	26	36.5	42

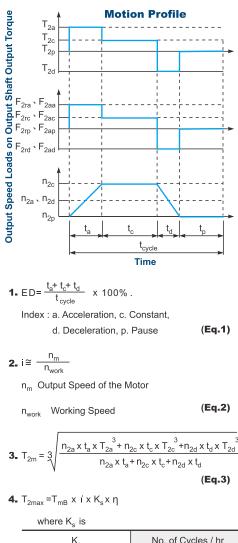
(1) Dimensions are related to motor interface. Please contact APEX for details.

Selection of the optimum gearbox



J_L Load Inertia

J_m Motor Inertia



K _s	No. of Cycles / hr
1.0	0 ~ 1,000
1.1	1,000 ~ 1,500
1.3	1,500 ~ 2,000
1.6	2.000 ~ 3,000
1.8	3.000 ~ 5,000

T_{mB} Max. Output Torque of the Motor

η	Efficency of the Gearbox	(Eq.4)
---	--------------------------	--------

5.
$$n_{2a} = n_{2d} = \frac{1}{2} \times n_{2c}$$

 $n_{2m} = \frac{n_{2a} \times t_a + n_{2c} \times t_c + n_{2d} \times t_d}{t_a + t_c + t_d}$
 $n_{2N} = \frac{n_{1N}}{i}$ (Eq.5)
6. $F_{2rm} = \sqrt[3]{\frac{n_{2a} \times t_a \times F_{2ra}^{-3} + n_{2c} \times t_c \times F_{2rc}^{-3} + n_{2d} \times t_d \times F_{2rd}^{-3}}{n_{2a} \times t_a + n_{2c} \times t_c + n_{2d} \times t_d}}$
 $F_{2am} = \sqrt[3]{\frac{n_{2a} \times t_a \times F_{2aa}^{-3} + n_{2c} \times t_c \times F_{2ac}^{-3} + n_{2d} \times t_d \times F_{2ad}^{-3}}{n_{2a} \times t_a + n_{2c} \times t_c \times F_{2ac}^{-3} + n_{2d} \times t_d \times F_{2ad}^{-3}}}$
(Eq.6)

Glossary

Emergency Stop Torque T _{2NOT}	Nm	The Emergency Stop Torque is the maximum permitted torque at the output of gearbox. This may happen only occasionally and may not exceed 1,000 times during the whole service life.
Max. Acceleration Torque T_{2B}	Nm	Under the Cyclic Operation (S5), the Max. Acceleration Torque is the maximum torque which can be transmitted only briefly to the output of gearbox up to 1,000 cycles/hr.
No Load Running Torque	Nm	The No Load Running Torque is the min. torque to overcome the internal friction of a gearbox without loading*.
Nominal Input Speed n _{1N}	rpm	The Nominal Input Speed is the permitted input speed of gearbox by the Continuous Operation (S1) while the housing temperature does not exceed 90°C. This value is measured at environment temperature 25°C.
Max. Input Speed n _{1B}	rpm	The Max. Input Speed is the max. permitted input speed of gearbox by the Cyclic operation (S5). This value is measured at environment temperature 25°C and serves as the absolute limit of the gearbox.
Backlash	arcmin	The Backlash is the maximum angular measurement between two teeth of gears when the transverse operation occurs (refer to Diagram 1). The arcmin is the measurement unit for the backlash. One arcmin equals 1/ 60 degree, symbolized as 1'.
Torsional Rigidity	Nm/arcmin	Torsional Rigidity is the quotient $(\triangle T / \triangle \emptyset)$ between the applied torque and resulting torsion angle. This value indicates how much torque is needed on the gearbox $\emptyset_{\text{torsional}}$ to rotate the output shaft for 1 arcmin. The Torsional Rigidity can be determined by Hysteresis Curve. When the input shaft is locked, increase torque at the output slowly up to T_{2B} in both directions and then release the torque gradually. According to the measured torque and torsion angle, a closed curve will be acquired as in the Diagram 2.
Radial Load And Axial Load	Ν	The permitted radial and axial loads on output shaft of the gearbox depend on the design of the gearbox supporting bearings. For more information, please refer to APEX website. $F_{2r} Radial Load$
Efficiency η	%	The transmission efficiency of the gears inside a gearbox (without friction).
Operating Temperature	°C	The Operating Temperature indicates the temperature of gearbox housing.
Degree of Protection		IP code stands for International Protection standard. The IP65 as example: the first IP number stands for protection degree against dust; the second IP number stands for protection against liquid.
Lubrication		APEX uses synthetic lubrication grease. Alternate greases are available, please contact APEX.
Running Noise	dB(A)	The Running Noise is measured depends on gearbox size, the ratio and the speed*. Higher speed usually induces higher noise level, while higher ratio induces lower noise level.
Moment of Inertia J ₁	kg.cm ²	The Moment of Inertia J1 is a measurement of the effort applied to an object to maintain its momentary condition at rest or rotating.
Breakaway Torque	Nm	The Breakaway Torque is the minimum torque to start the rotation from the input side of gearbox. A smaller size or a higher ratio gearbox requests less Breakaway Torque.
Back Driving Torque	Nm	The Back Driving Torque is the minimum torque to start the rotation from the output side of gearbox.

* This value is measured at environment temperature 25°C and the input speed 3,000 rpm. If the Nominal Input Speed n_{1N} of gearbox is lower than 3,000 rpm, this value is measured by that specific Nominal Input Speed.

Liability Disclaimer:

APEX DYNAMICS, INC. endeavors to ensure the accuracy and reliability of the data in catalog. APEX accepts no liability, whether in any form, for any loss or damage arising from any inaccuracy or omissions of this catalog.